



The Fund will invest primarily in debt securities denominated in euro (long and medium-term government securities, municipal bonds, corporate bonds, mortgage bonds, etc.)., listed for trading on regulated markets in member states of the European Union and money market instruments denominated in euro (short-term government securities, bank deposits, etc.), and to a lesser extent in equity securities denominated in euro listed for trading on regulated markets in member states of the European Union.

12%

FUND INFORMATION	
Currency	EUR
Launch date	31/05/2010
Last confirmed NAV	22 208 660.44
Last confirmed NAV per unit	11.0465
Lowest - Highest NAV per unit for the last year	10.3812-11.0262
Standard deviation for the last year	1.49%

RETURN	
Year to date /not annualized/	0.39%
For the last 12 months /not annualized/	2.52%
For the last 3 years /annualized/	0.03%
Since inception /annualized/	0.88%

LARGEST EXPOSURES /TOP 5/	ТҮРЕ
NETHERLANDS	DEBT
REPUBLIC OF BULGARIA	DEBT
REPUBLIC OF BULGARIA	DEBT
FINLAND	DEBT
FRANCE	DEBT

TOTAL TOP 5	45.87%

SECTOR BREAKDOWN	WEIGHT
Government bonds	81.99%
Cash & Cash Equivalents	6.53%
Finance	3.10%
Industrials	2.88%
Energy	1.25%
Food-processing industry	0.79%
Information Technology	0.50%
Drug Manufacturers	0.50%
Consumer Discretionary	0.48%
Biopharmaceutical companies	0.46%
Materials	0.42%
Utilities	0.42%
REIT	0.35%
Consumer Staples	0.33%
Receivables	0.01%

COMMENTARY

Fund in bonds

After a weak start of the month, stocks gained momentum and many indexes in the developed world reached new all time highs in October. US equities were supported by robust Q3 earnings. The fixed income market was driven mainly by data showing persistent supply chain bottlenecks on a global scale and the high oil prices, which create doubts about the central banker's statements that inflation will be temporary. The leading world indexes finished the month mostly in the green - Dow Jones and S&P

500 rose by -5.84% and 6.91%, respectively. In Europe, the German benchmark DAX also rose by 2.81%, while the British one - FTSE 100 rose by 2.13%. In Asia, the indexes finished the month mixed. NIKKEI was in the red and felt by -1.90%, while Hang Seng rose by 3.26%. The Bulgarian benchmark Sofix felt by -0.24%. News of the month: According to NSI data in October 2021 r. the overall business

climate indicator dropped by 2.3 percentage points compared to the previous month. The consumer price index for September 2021 compared to August 2021, measuring monthly inflation is 0.4%. The annual inflation for September 2021 compared to September 2020 is 4.8%. Seasonally adjusted GDP data according to express estimates show a growth of 9.6% during the second quarter of 2021 compared to the corresponding quarter of 2020.



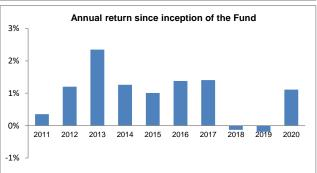
- The Fund has (includes) investment focus Bulgaria

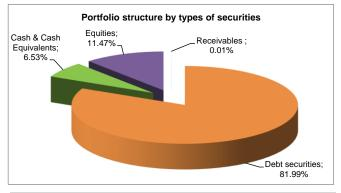


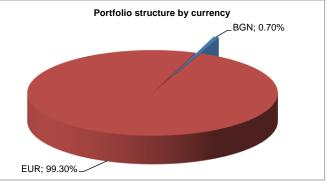


11% 10% 9% 8% 7% 6% 5% 4% 3% 2% 1% 0% 1%2010 2011 2012 2013 2014 2016 2017 2018 2020 2015 2019

Cumulative return since inception of the Fund







The Fund has corresponding degree of risk (dark green color characterizes most conservative funds, and red the highest risk funds)

The information contained in this document is current as of the date stated therein. Investors should note that previous performance is not necessarily related to future performance. The value of units may decrease. Earnings are not guaranteed and there is a risk for investors not to be able to return the initially deposited funds in their full value. Investments in mutual funds are not secured by a guarantee fund established by the State or by any other type of guarantee. The information provided in this document does not constitute advice or recommendation to invest in units of KBC Asset Management NV - Branch Mutual Funds and should not be interpreted as such. It is recommended investors get acquainted with free Prospectuses, Key Investor Information Documents and Rules of KBC Asset Management NV - Branch Mutual Funds and determine their risk tolerance associated with investing in financial instruments before making an investment decision. The investors can get acquainted with the Prospectuses, Key Investor Information Documents and Rules of KBC Asset Management NV - Branch Mutual Funds at the office of KBC Asset Management NV - Branch every working day from 8.30 to 17.00 at: Sofia, Vitosha Blvd. Nº89-B, 6 floor, Millenium Center, in UBB AD branches within their working hours, as well as on the web site: www.ubbam.bg